

# **Aluminum electrolytic capacitors**

Snap-in capacitors

Series/Type: B43305

Date: November 2012

© EPCOS AG 2012. Reproduction, publication and dissemination of this publication, enclosures hereto and the information contained therein without EPCOS' prior express consent is prohibited.

**Snap-in capacitors** 

B43305

#### Ultra compact - 85 °C

## General-purpose grade capacitors

#### **Applications**

- Frequency converters
- Solar inverters
- Uninterruptible power supplies
- Professional power supplies
- Medical appliances
- Telecommunications

#### **Features**

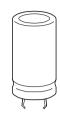
- Voltage derating (0.93 · V<sub>R</sub>) enables 105 °C operation,more details available upon request
- Extremely high CV product, ultra compact
- High ripple current capability
- Different case sizes available for each capacitance value
- Capacitors with all insulation versions pass the needle flame test according to IEC 60695-11-5 for all flame exposure times up to 120 s
- RoHS-compatible

#### Construction

- Charge/discharge-proof, polar
- Aluminum case, fully insulated with PVC
- Version with PET insulation available
- Version with additional PET insulation cap on terminal side available for insulating the capacitor from the PCB
- Snap-in solder pins to hold component in place on PC-board
- Minus pole marking on case surface
- Minus pole not insulated from case
- Overload protection by safety vent on the base

#### **Terminals**

- Standard version with 2 terminals.
  - 2 lengths available: 6.3 and 4.5 mm
- 3 terminals to ensure correct insertion: length 4.5 mm







# Ultra compact - 85 °C



# Specifications and characteristics in brief

Rated voltage V <sub>R</sub>	200 450 V DC						
Surge voltage V <sub>S</sub>	$1.15 \cdot V_R$ (for $V_R \le 2$	$1.15 \cdot V_R \text{ (for } V_R \leq 250 \text{ V DC)}$					
	$1.10 \cdot V_R$ (for $V_R \ge 4$	1.10 · $V_R$ (for $V_R \ge 400 \text{ V DC}$ )					
Rated capacitance C <sub>R</sub>	68 3300 μF						
Capacitance tolerance	±20% ≙ M	±20% ≙ M					
Dissipation factor tan $\delta$	$V_R \le 250 \text{ V DC: } \tan \delta \le 0.15$						
(20 °C, 120 Hz)	V <sub>R</sub> ≥ 400 V DC: tan	$\delta \leq$	0.20				
Leakage current I <sub>leak</sub>	$I_{leak} \le 0.3 \ \mu A \cdot \left(\frac{C_p}{\mu F}\right)$	۷ V	$\mathbb{R}^{0.7}$	L 1Λ			
(5 min, 20 °C)		= "∇	<u> </u>	- 4 μΑ			
Self-inductance ESL	Approx. 20 nH						
Useful life <sup>1)</sup>		Re	quire	ments:			
85 °C; V <sub>R</sub> ; I <sub>AC,R</sub>	> 2000 h	ΔC	:/C	≤ ±20%	of initial va	alue	
40 °C; $V_R$ ; 1.1 · $I_{AC,R}$	> 100000 h	tan	١δ	≤ 2 time	s initial sp	ecified limit	
		I <sub>leak</sub>	(	≤ initial :	specified li	mit	
Voltage endurance test		Po	st tes	t requirem	ents:		
85 °C; V <sub>R</sub>	2000 h	ΔC	/C	≤ ±10%	of initial va	alue	
		tan	١δ	≤ 1.3 tin	nes initial s	specified lin	nit
		I <sub>leak</sub>	(	$\leq$ initial :	specified li	mit	
Vibration resistance	To IEC 60068-2-6,	test	Fc:				
test	Frequency range 10	) Hz	55	Hz, displ	acement a	mplitude 0.	35 mm,
	acceleration max. 5	•					
	Capacitor mounted	by it	ts boo	ly which is	rigidly cla	mped to the	e work
	surface.						
Characteristics at low	Max. impedance ra	tio					=
temperature	at 100 Hz	lio	$V_{R}$		≤ 250 V	≥ 400 V	
			Z <sub>-25</sub>	° <sub>C</sub> / Z <sub>20</sub> ° <sub>C</sub>	3	7	_
				°C / Z 20 °C	7	14	-
					I	l.	=
IEC climatic category	To IEC 60068-1:						
	V <sub>R</sub> ≤ 250 V DC: 4						
	■ V <sub>R</sub> ≥ 400 V DC: 2			•			
	The capacitors c		•		•	•	
	-40 °C to +85 °C consideration.	bu ر	t the i	mpedance	e at -40 °C	Snould be	taken into
Dotail engoification	Similar to CECC 30	201	906				
Detail specification Sectional specification	IEC 60384-4	30 I	-000				
Sectional specification	10 00304-4						

<sup>1)</sup> Refer to chapter "General technical information, 5 Useful life" on how to interpret useful life.

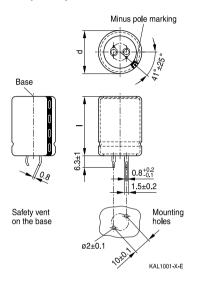




#### Ultra compact - 85 °C

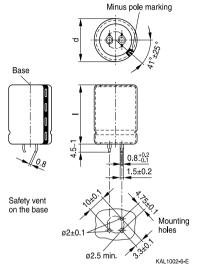
## **Dimensional drawings**

#### Snap-in capacitors with standard insulation (PVC or PET)



Snap-in terminals, length  $(6.3 \pm 1)$  mm. Also available in a shorter version with a length of (4.5 - 1) mm. PET insulation is marked with label "PET" on the sleeve.

Dimensions (mm)		Approx.	Packing
d +1	I±2	weight (g)	units (pcs.)
22	25	9	160
22	30	12	160
22	35	15	160
22	40	18	160
22	45	20	160
22	50	24	160
25	25	13	130
25	30	17	130
25	35	19	130
25	40	22	130
25	45	25	130
25	50	29	130
25	55	32	130



Snap-in capacitors are also available with 3 terminals (length (4.5-1) mm). PET insulation is marked with label "PET" on the sleeve.

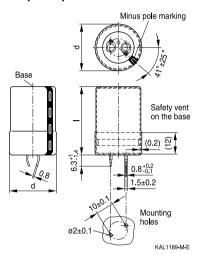
Dimensions (mm)		Approx.	Packing
d +1	I±2	weight (g)	units (pcs.)
30	25	17	80
30	30	23	80
30	35	29	80
30	40	36	80
30	45	41	80
30	50	46	80
30	55	53	80
35	25	22	60
35	30	29	60
35	35	36	60
35	40	41	60
35	45	56	60
35	50	70	60
35	55	81	60

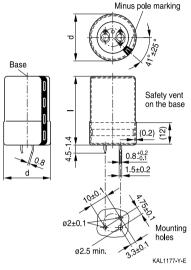


### Ultra compact - 85 °C



## Snap-in capacitors with PVC insulation and PET insulation cap on terminal side





Snap-in terminals, length (6.3 + 1/-1.4) mm. Also available in a shorter version with a length of (4.5 - 1.4) mm. PET insulation cap is positioned under the insulation sleeve.

Snap-in capacitors are also available with 3 terminals (length (4.5-1.4) mm). PET insulation cap is positioned under the insulation sleeve.

Dimensions (mm)		Approx.	Packing
d +1.4	I +2.2/-2	weight (g)	units (pcs.)
22	25	9	160
22	30	12	160
22	35	15	160
22	40	18	160
22	45	20	160
22	50	24	160
25	25	13	130
25	30	17	130
25	35	19	130
25	40	22	130
25	45	25	130
25	50	29	130
25	55	32	130

Dimensions (mm)		Approx.	Packing
d +1.4	I +2.2/-2	weight (g)	units (pcs.)
30	25	17	80
30	30	23	80
30	35	29	80
30	40	36	80
30	45	41	80
30	50	46	80
30	55	53	80
35	25	22	60
35	30	29	60
35	35	36	60
35	40	41	60
35	45	56	60
35	50	70	60
35	55	81	60





Ultra compact - 85 °C

## Packing of snap-in capacitors



For ecological reasons the packing is pure cardboard. Components can be withdrawn (in full or in part) in the correct position for insertion.

# Ordering codes for terminal styles and insulation features

## Identification in 3rd block of ordering code

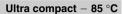
Snap-in capacitors					
Terminal version	Insulation v	Insulation version			
	PVC	PET	PVC plus PET cap		
Standard terminals 6.3 mm	M000	M060	M080		
Short terminals 4.5 mm	M007	M067	M087		
3 terminals 4.5 mm	M002	M062	M082		

#### Ordering examples:

B43305A9107M007	}	snap-in capacitor with short terminals and standard PVC insulation
B43305A9107M062	}	snap-in capacitor with 3 terminals and PET insulation

B43305A9107M080 } snap-in capacitor with standard terminals and PVC insulation with additional PET insulation cap on terminal side







# Overview of available types

V <sub>R</sub> (V DC)	200	250	400	450
	Case dimension	ons d × I (mm)	·	·
C <sub>R</sub> (μF)				
68			22 × 25	22 × 25
82			22 × 25	22 × 25
100			22 × 25	22 × 25
120			22 × 25	22 × 30
				25 × 25
150			22 × 30	22 × 35
				25 × 30
180			22 × 30	22 × 40
			25 × 25	25 × 30
				30 × 25
220			22 × 35	22 × 45
			$25 \times 30$	25 × 35
				30 × 30
270		22 × 25	22 × 45	22 × 50
			$25 \times 35$	25 × 40
			30 × 25	30 × 30
				35 × 25
330	22 × 25	22 × 30	22 × 50	25 × 50
		25 × 25	25 × 40	30 × 35
			30 × 30	35 × 30
			35 × 25	
390	22 × 25	22 × 30	$25 \times 45$	25 × 55
		25 × 25	30 × 35	30 × 40
			35 × 30	35 × 30
470	22 × 30	22 × 35	25 × 50	30 × 45
	25 × 25	25 × 30	30 × 40	35 × 35
			35 × 30	
560	22 × 35	22 × 40	30 × 45	30 × 50
	25 × 30	25 × 35	$35 \times 35$	35 × 40
		30 × 25		
680	22 × 40	22 × 45	30 × 50	35 × 45
	25 × 30	25 × 40	35 × 40	
	30 × 25	30 × 30		
820	22 × 45	25 × 45	30 × 55	35 × 55
	$25 \times 35$	30 × 35	35 × 45	
	30 × 30	35 × 25		





# Ultra compact − 85 °C

V <sub>R</sub> (V DC)	200	250	400	450
	Case dimension	ons d×I (mm)		
C <sub>R</sub> (μF)				
1000	22 × 50	25 × 50	35 × 50	
	$25 \times 40$	30 × 35		
	30 × 30	35 × 30		
	35 × 25			
1200	25 × 45	25 × 55		
	$30 \times 35$	30 × 40		
	$35 \times 30$	35 × 35		
1500	25 × 55	30 × 50		
	30 × 40	35 × 40		
	$35 \times 30$			
1800	30 × 45	30 × 55		
	$35 \times 35$	$35 \times 45$		
2200	30 × 55	35 × 50		
	35 × 40			
2700	35 × 50			
3300	35 × 55			

The capacitance and voltage ratings listed above are available in different cases upon request. Other voltage and capacitance ratings are also available upon request.



## Ultra compact - 85 °C



# Technical data and ordering codes

C <sub>R</sub> Case dimensions         ESR <sub>typ</sub> dimensions         Z <sub>max</sub> 100 Hz 100 H								
$\begin{array}{c ccccccccccccccccccccccccccccccccccc$	$C_R$	Case	$ESR_{typ}$	Z <sub>max</sub>		I <sub>AC,R</sub> 1)	Ordering code	
μF         mm         mΩ         mΩ         A         A $V_R$ = 200 V DC           330         22 × 25         380         520         2.72         1.38         B43305A2337M0*#           390         22 × 25         320         440         2.95         1.50         B43305A2397M0*#           470         22 × 30         270         370         3.38         1.72         B43305A2477M0*#           470         25 × 25         270         370         3.33         1.70         B43305A2567M0*#           560         25 × 35         230         310         3.79         1.93         B43305A2567M0*#           680         25 × 30         230         310         3.79         1.93         B43305A2567M0*#           680         25 × 30         190         260         4.34         2.21         B43305A2687M0*#           680         25 × 30         190         260         4.18         2.13         B43305A2867M0*#           820         25 × 35         150         210         4.90         2.50         B43305A2867M0*#           820         25 × 35         150         210         4.76         2.42         B43305C2867M0*#	100 Hz	dimensions	100 Hz	10 kHz	100 Hz	100 Hz	(composition see	
Name	20 °C	$d \times I$	20 °C	20 °C	60 °C	85 °C	below)	
330         22 × 25         380         520         2.72         1.38         B43305A2337M0*#           390         22 × 25         320         440         2.95         1.50         B43305A2397M0*#           470         22 × 30         270         370         3.38         1.72         B43305A2477M0*#           470         25 × 25         270         370         3.33         1.70         B43305B2477M0*#           560         22 × 35         230         310         3.82         1.95         B43305B2567M0*#           680         25 × 30         230         310         3.79         1.93         B43305B2567M0*#           680         25 × 30         190         260         4.34         2.21         B43305A2687M0*#           680         25 × 30         190         260         4.18         2.13         B43305A2687M0*#           820         25 × 35         150         210         4.90         2.50         B43305A2827M0*#           820         25 × 35         150         210         4.90         2.50         B43305A2827M0*#           820         25 × 35         150         210         4.76         2.42         B43305C2287M0*# <td< td=""><td>μF</td><td>mm</td><td>mΩ</td><td>mΩ</td><td>Α</td><td>Α</td><td></td></td<>	μF	mm	mΩ	mΩ	Α	Α		
390         22 × 25         320         440         2.95         1.50         B43305A2397M0*#           470         22 × 30         270         370         3.38         1.72         B43305A2477M0*#           470         25 × 25         270         370         3.33         1.70         B43305B2477M0*#           560         22 × 35         230         310         3.82         1.95         B43305A2567M0*#           680         25 × 30         230         310         3.79         1.93         B43305A22667M0*#           680         22 × 40         190         260         4.34         2.21         B43305A2687M0*#           680         25 × 30         190         260         4.18         2.13         B43305A2687M0*#           680         30 × 25         190         260         3.82         1.95         B43305A287M0*#           820         22 × 45         150         210         4.90         2.50         B43305A2827M0*#           820         25 × 35         150         210         4.76         2.42         B43305A2108M0*#           820         30 × 30         150         210         4.37         2.23         B43305A2108M0*# <td< td=""><td colspan="8">V<sub>R</sub> = 200 V DC</td></td<>	V <sub>R</sub> = 200 V DC							
470         22 × 30         270         370         3.38         1.72         B43305A2477M0*#           470         25 × 25         270         370         3.33         1.70         B43305B2477M0*#           560         22 × 35         230         310         3.82         1.95         B43305A2567M0*#           560         25 × 30         230         310         3.79         1.93         B43305A2667M0*#           680         22 × 40         190         260         4.34         2.21         B43305A2687M0*#           680         25 × 30         190         260         4.18         2.13         B43305A2687M0*#           680         30 × 25         190         260         3.82         1.95         B43305A2687M0*#           820         22 × 45         150         210         4.90         2.50         B43305A2827M0*#           820         25 × 35         150         210         4.76         2.42         B43305A2827M0*#           820         30 × 30         150         210         4.37         2.23         B43305A2108M0*#           1000         25 × 40         130         180         5.54         2.83         B43305A2108M0*# <t< td=""><td>330</td><td>22 × 25</td><td>380</td><td>520</td><td>2.72</td><td>1.38</td><td>B43305A2337M0*#</td></t<>	330	22 × 25	380	520	2.72	1.38	B43305A2337M0*#	
470         25 × 25         270         370         3.33         1.70         B43305B2477M0*#           560         22 × 35         230         310         3.82         1.95         B43305A2567M0*#           560         25 × 30         230         310         3.79         1.93         B43305B2567M0*#           680         22 × 40         190         260         4.34         2.21         B43305B2687M0*#           680         25 × 30         190         260         4.18         2.13         B43305B2687M0*#           680         30 × 25         190         260         3.82         1.95         B43305C2687M0*#           820         22 × 45         150         210         4.90         2.50         B43305A22827M0*#           820         25 × 35         150         210         4.76         2.42         B43305B2827M0*#           820         30 × 30         150         210         4.37         2.23         B43305C2827M0*#           1000         22 × 50         130         180         5.54         2.83         B43305B218M0*#           1000         25 × 40         130         180         5.42         2.76         B43305B218M0*# <t< td=""><td>390</td><td>22 × 25</td><td>320</td><td>440</td><td>2.95</td><td>1.50</td><td>B43305A2397M0*#</td></t<>	390	22 × 25	320	440	2.95	1.50	B43305A2397M0*#	
560         22 × 35         230         310         3.82         1.95         B43305A2567M0*#           560         25 × 30         230         310         3.79         1.93         B43305B2567M0*#           680         22 × 40         190         260         4.34         2.21         B43305A2687M0*#           680         25 × 30         190         260         4.18         2.13         B43305B2687M0*#           680         30 × 25         190         260         3.82         1.95         B43305C2687M0*#           820         22 × 45         150         210         4.90         2.50         B43305A2827M0*#           820         25 × 35         150         210         4.76         2.42         B43305B2827M0*#           820         30 × 30         150         210         4.37         2.23         B43305A2108M0*#           820         30 × 30         150         210         4.37         2.23         B43305A2108M0*#           1000         22 × 50         130         180         5.54         2.83         B43305A2108M0*#           1000         35 × 25         130         180         4.83         2.46         B43305D2108M0*#           <	470	22 × 30	270	370	3.38	1.72	B43305A2477M0*#	
560         25 × 30         230         310         3.79         1.93         B43305B2567M0*#           680         22 × 40         190         260         4.34         2.21         B43305A2687M0*#           680         25 × 30         190         260         4.18         2.13         B43305B2687M0*#           680         30 × 25         190         260         3.82         1.95         B43305C2687M0*#           820         22 × 45         150         210         4.90         2.50         B43305B2287M0*#           820         25 × 35         150         210         4.76         2.42         B43305B2827M0*#           820         30 × 30         150         210         4.37         2.23         B43305A2827M0*#           820         30 × 30         150         210         4.37         2.23         B43305A22827M0*#           1000         22 × 50         130         180         5.54         2.83         B43305A2108M0*#           1000         25 × 40         130         180         5.42         2.76         B43305B2108M0*#           1200         35 × 45         110         150         6.10         3.11         B43305A2128M0*#	470	25 × 25	270	370	3.33	1.70	B43305B2477M0*#	
680         22 × 40         190         260         4.34         2.21         B43305A2687M0*#           680         25 × 30         190         260         4.18         2.13         B43305B2687M0*#           680         30 × 25         190         260         3.82         1.95         B43305C2687M0*#           820         22 × 45         150         210         4.90         2.50         B43305A2827M0*#           820         30 × 30         150         210         4.76         2.42         B43305C2827M0*#           820         30 × 30         150         210         4.37         2.23         B43305A2108M0*#           1000         22 × 50         130         180         5.54         2.83         B43305A2108M0*#           1000         25 × 40         130         180         5.42         2.76         B43305B2108M0*#           1000         30 × 30         130         180         4.83         2.46         B43305C2108M0*#           1200         25 × 45         110         150         6.10         3.11         B43305A2128M0*#           1200         30 × 35         110         150         5.48         2.79         B43305B2128M0*#	560	22 × 35	230	310	3.82	1.95	B43305A2567M0*#	
680         25 × 30         190         260         4.18         2.13         B43305B2687M0*#           680         30 × 25         190         260         3.82         1.95         B43305C2687M0*#           820         22 × 45         150         210         4.90         2.50         B43305A2827M0*#           820         25 × 35         150         210         4.76         2.42         B43305B2827M0*#           820         30 × 30         150         210         4.37         2.23         B43305C2827M0*#           1000         22 × 50         130         180         5.54         2.83         B43305A2108M0*#           1000         25 × 40         130         180         5.42         2.76         B43305B2108M0*#           1000         30 × 30         130         180         4.83         2.46         B43305C2108M0*#           1000         35 × 25         130         180         4.11         2.09         B43305A2128M0*#           1200         25 × 45         110         150         6.10         3.11         B43305A2128M0*#           1200         30 × 35         110         150         5.48         2.79         B43305B218M0*#	560	25 × 30	230	310	3.79	1.93	B43305B2567M0*#	
680         30 × 25         190         260         3.82         1.95         B43305C2687M0*#           820         22 × 45         150         210         4.90         2.50         B43305A2827M0*#           820         25 × 35         150         210         4.76         2.42         B43305B2827M0*#           820         30 × 30         150         210         4.37         2.23         B43305C2827M0*#           1000         22 × 50         130         180         5.54         2.83         B43305A2108M0*#           1000         25 × 40         130         180         5.42         2.76         B43305B2108M0*#           1000         30 × 30         130         180         4.83         2.46         B43305C2108M0*#           1000         35 × 25         130         180         4.11         2.09         B43305A2128M0*#           1200         25 × 45         110         150         6.10         3.11         B43305A2128M0*#           1200         30 × 35         110         150         5.48         2.79         B43305B2128M0*#           1500         25 × 55         85         120         7.15         3.64         B43305A2158M0*#	680	22 × 40	190	260	4.34	2.21	B43305A2687M0*#	
820         22 × 45         150         210         4.90         2.50         B43305A2827M0*#           820         25 × 35         150         210         4.76         2.42         B43305B2827M0*#           820         30 × 30         150         210         4.37         2.23         B43305C2827M0*#           1000         22 × 50         130         180         5.54         2.83         B43305A2108M0*#           1000         25 × 40         130         180         5.42         2.76         B43305B2108M0*#           1000         30 × 30         130         180         4.83         2.46         B43305C2108M0*#           1000         35 × 25         130         180         4.11         2.09         B43305A2128M0*#           1200         25 × 45         110         150         6.10         3.11         B43305A2128M0*#           1200         30 × 35         110         150         5.48         2.79         B43305B2128M0*#           1500         25 × 55         85         120         7.15         3.64         B43305A2158M0*#           1500         35 × 30         85         120         7.15         3.64         B43305B2158M0*#	680	25 × 30	190	260	4.18	2.13	B43305B2687M0*#	
820         25 × 35         150         210         4.76         2.42         B43305B2827M0*#           820         30 × 30         150         210         4.37         2.23         B43305C2827M0*#           1000         22 × 50         130         180         5.54         2.83         B43305A2108M0*#           1000         25 × 40         130         180         5.42         2.76         B43305B2108M0*#           1000         30 × 30         130         180         4.83         2.46         B43305C2108M0*#           1000         35 × 25         130         180         4.11         2.09         B43305D2108M0*#           1200         25 × 45         110         150         6.10         3.11         B43305A2128M0*#           1200         30 × 35         110         150         5.48         2.79         B43305B2128M0*#           1200         35 × 30         110         150         4.99         2.54         B43305A2128M0*#           1500         25 × 55         85         120         7.15         3.64         B43305A2158M0*#           1500         30 × 40         85         120         6.74         3.44         B43305B2158M0*#	680	30 × 25	190	260	3.82	1.95	B43305C2687M0*#	
820         30 × 30         150         210         4.37         2.23         B43305C2827M0*#           1000         22 × 50         130         180         5.54         2.83         B43305A2108M0*#           1000         25 × 40         130         180         5.42         2.76         B43305B2108M0*#           1000         30 × 30         130         180         4.83         2.46         B43305C2108M0*#           1000         35 × 25         130         180         4.11         2.09         B43305D2108M0*#           1200         25 × 45         110         150         6.10         3.11         B43305A2128M0*#           1200         30 × 35         110         150         5.48         2.79         B43305B2128M0*#           1200         35 × 30         110         150         4.99         2.54         B43305A2128M0*#           1500         25 × 55         85         120         7.15         3.64         B43305A2158M0*#           1500         30 × 40         85         120         6.74         3.44         B43305B2158M0*#           1500         35 × 30         85         120         5.58         2.84         B43305A2188M0*#	820	22 × 45	150	210	4.90	2.50	B43305A2827M0*#	
1000         22 × 50         130         180         5.54         2.83         B43305A2108M0*#           1000         25 × 40         130         180         5.42         2.76         B43305B2108M0*#           1000         30 × 30         130         180         4.83         2.46         B43305C2108M0*#           1000         35 × 25         130         180         4.11         2.09         B43305D2108M0*#           1200         25 × 45         110         150         6.10         3.11         B43305A2128M0*#           1200         30 × 35         110         150         5.48         2.79         B43305B2128M0*#           1200         35 × 30         110         150         4.99         2.54         B43305A2158M0*#           1500         25 × 55         85         120         7.15         3.64         B43305A2158M0*#           1500         30 × 40         85         120         6.74         3.44         B43305B2158M0*#           1500         35 × 30         85         120         5.58         2.84         B43305A2188M0*#           1800         30 × 45         70         100         7.59         3.87         B43305A2188M0*#	820	25 × 35	150	210	4.76	2.42	B43305B2827M0*#	
1000         25 × 40         130         180         5.42         2.76         B43305B2108M0*#           1000         30 × 30         130         180         4.83         2.46         B43305C2108M0*#           1000         35 × 25         130         180         4.11         2.09         B43305D2108M0*#           1200         25 × 45         110         150         6.10         3.11         B43305A2128M0*#           1200         30 × 35         110         150         5.48         2.79         B43305B2128M0*#           1200         35 × 30         110         150         4.99         2.54         B43305C2128M0*#           1500         25 × 55         85         120         7.15         3.64         B43305B2158M0*#           1500         30 × 40         85         120         6.74         3.44         B43305B2158M0*#           1500         35 × 30         85         120         5.58         2.84         B43305A2188M0*#           1800         30 × 45         70         100         7.59         3.87         B43305A2188M0*#           1800         35 × 35         70         100         6.33         3.23         B43305B2188M0*#	820	30 × 30	150	210	4.37	2.23	B43305C2827M0*#	
1000         30 × 30         130         180         4.83         2.46         B43305C2108M0*#           1000         35 × 25         130         180         4.11         2.09         B43305D2108M0*#           1200         25 × 45         110         150         6.10         3.11         B43305A2128M0*#           1200         30 × 35         110         150         5.48         2.79         B43305B2128M0*#           1200         35 × 30         110         150         4.99         2.54         B43305C2128M0*#           1500         25 × 55         85         120         7.15         3.64         B43305A2158M0*#           1500         30 × 40         85         120         6.74         3.44         B43305B2158M0*#           1500         35 × 30         85         120         5.58         2.84         B43305C2158M0*#           1800         30 × 45         70         100         7.59         3.87         B43305A2188M0*#           1800         35 × 35         70         100         6.33         3.23         B43305B2188M0*#           2200         30 × 55         60         80         8.80         4.49         B43305A2228M0*#	1000	22 × 50	130	180	5.54	2.83	B43305A2108M0*#	
1000         35 × 25         130         180         4.11         2.09         B43305D2108M0*#           1200         25 × 45         110         150         6.10         3.11         B43305A2128M0*#           1200         30 × 35         110         150         5.48         2.79         B43305B2128M0*#           1200         35 × 30         110         150         4.99         2.54         B43305C2128M0*#           1500         25 × 55         85         120         7.15         3.64         B43305A2158M0*#           1500         30 × 40         85         120         6.74         3.44         B43305B2158M0*#           1500         35 × 30         85         120         5.58         2.84         B43305A2158M0*#           1800         30 × 45         70         100         7.59         3.87         B43305A2188M0*#           1800         35 × 35         70         100         6.33         3.23         B43305B2188M0*#           2200         30 × 55         60         80         8.80         4.49         B43305A2228M0*#           2200         35 × 40         60         80         7.22         3.68         B43305A2278M0*#           <	1000	25 × 40	130	180	5.42	2.76	B43305B2108M0*#	
1200         25 × 45         110         150         6.10         3.11         B43305A2128M0*#           1200         30 × 35         110         150         5.48         2.79         B43305B2128M0*#           1200         35 × 30         110         150         4.99         2.54         B43305C2128M0*#           1500         25 × 55         85         120         7.15         3.64         B43305A2158M0*#           1500         30 × 40         85         120         6.74         3.44         B43305B2158M0*#           1500         35 × 30         85         120         5.58         2.84         B43305A2188M0*#           1800         30 × 45         70         100         7.59         3.87         B43305A2188M0*#           1800         35 × 35         70         100         6.33         3.23         B43305B2188M0*#           2200         30 × 55         60         80         8.80         4.49         B43305A2228M0*#           2200         35 × 40         60         80         7.22         3.68         B43305B2228M0*#           2700         35 × 50         45         65         8.44         4.30         B43305A2278M0*#	1000	30 × 30	130	180	4.83	2.46	B43305C2108M0*#	
1200         30 × 35         110         150         5.48         2.79         B43305B2128M0*#           1200         35 × 30         110         150         4.99         2.54         B43305C2128M0*#           1500         25 × 55         85         120         7.15         3.64         B43305A2158M0*#           1500         30 × 40         85         120         6.74         3.44         B43305B2158M0*#           1500         35 × 30         85         120         5.58         2.84         B43305C2158M0*#           1800         30 × 45         70         100         7.59         3.87         B43305A2188M0*#           1800         35 × 35         70         100         6.33         3.23         B43305B2188M0*#           2200         30 × 55         60         80         8.80         4.49         B43305A2228M0*#           2200         35 × 40         60         80         7.22         3.68         B43305B2228M0*#           2700         35 × 50         45         65         8.44         4.30         B43305A2278M0*#	1000	35 × 25	130	180	4.11	2.09	B43305D2108M0*#	
1200         35 × 30         110         150         4.99         2.54         B43305C2128M0*#           1500         25 × 55         85         120         7.15         3.64         B43305A2158M0*#           1500         30 × 40         85         120         6.74         3.44         B43305B2158M0*#           1500         35 × 30         85         120         5.58         2.84         B43305C2158M0*#           1800         30 × 45         70         100         7.59         3.87         B43305A2188M0*#           1800         35 × 35         70         100         6.33         3.23         B43305B2188M0*#           2200         30 × 55         60         80         8.80         4.49         B43305A2228M0*#           2200         35 × 40         60         80         7.22         3.68         B43305B2228M0*#           2700         35 × 50         45         65         8.44         4.30         B43305A2278M0*#	1200	25 × 45	110	150	6.10	3.11	B43305A2128M0*#	
1500         25 × 55         85         120         7.15         3.64         B43305A2158M0*#           1500         30 × 40         85         120         6.74         3.44         B43305B2158M0*#           1500         35 × 30         85         120         5.58         2.84         B43305C2158M0*#           1800         30 × 45         70         100         7.59         3.87         B43305A2188M0*#           1800         35 × 35         70         100         6.33         3.23         B43305B2188M0*#           2200         30 × 55         60         80         8.80         4.49         B43305A2228M0*#           2200         35 × 40         60         80         7.22         3.68         B43305B2228M0*#           2700         35 × 50         45         65         8.44         4.30         B43305A2278M0*#	1200	30 × 35	110	150	5.48	2.79	B43305B2128M0*#	
1500         30 × 40         85         120         6.74         3.44         B43305B2158M0*#           1500         35 × 30         85         120         5.58         2.84         B43305C2158M0*#           1800         30 × 45         70         100         7.59         3.87         B43305A2188M0*#           1800         35 × 35         70         100         6.33         3.23         B43305B2188M0*#           2200         30 × 55         60         80         8.80         4.49         B43305A2228M0*#           2200         35 × 40         60         80         7.22         3.68         B43305B2228M0*#           2700         35 × 50         45         65         8.44         4.30         B43305A2278M0*#	1200	$35 \times 30$	110	150	4.99	2.54	B43305C2128M0*#	
1500     35 × 30     85     120     5.58     2.84     B43305C2158M0*#       1800     30 × 45     70     100     7.59     3.87     B43305A2188M0*#       1800     35 × 35     70     100     6.33     3.23     B43305B2188M0*#       2200     30 × 55     60     80     8.80     4.49     B43305A2228M0*#       2200     35 × 40     60     80     7.22     3.68     B43305B2228M0*#       2700     35 × 50     45     65     8.44     4.30     B43305A2278M0*#	1500	25 × 55	85	120	7.15	3.64	B43305A2158M0*#	
1800     30 × 45     70     100     7.59     3.87     B43305A2188M0*#       1800     35 × 35     70     100     6.33     3.23     B43305B2188M0*#       2200     30 × 55     60     80     8.80     4.49     B43305A2228M0*#       2200     35 × 40     60     80     7.22     3.68     B43305B2228M0*#       2700     35 × 50     45     65     8.44     4.30     B43305A2278M0*#	1500	30 × 40	85	120	6.74	3.44	B43305B2158M0*#	
1800     35 × 35     70     100     6.33     3.23     B43305B2188M0*#       2200     30 × 55     60     80     8.80     4.49     B43305A2228M0*#       2200     35 × 40     60     80     7.22     3.68     B43305B2228M0*#       2700     35 × 50     45     65     8.44     4.30     B43305A2278M0*#	1500	35 × 30	85	120	5.58	2.84	B43305C2158M0*#	
2200     30 × 55     60     80     8.80     4.49     B43305A2228M0*#       2200     35 × 40     60     80     7.22     3.68     B43305B2228M0*#       2700     35 × 50     45     65     8.44     4.30     B43305A2278M0*#	1800	30 × 45	70	100	7.59	3.87	B43305A2188M0*#	
2200 35 × 40 60 80 7.22 3.68 B43305B2228M0*# 2700 35 × 50 45 65 8.44 4.30 B43305A2278M0*#	1800	$35 \times 35$	70	100	6.33	3.23	B43305B2188M0*#	
2700 35 × 50 45 65 8.44 4.30 B43305A2278M0*#	2200	30 × 55	60	80	8.80	4.49	B43305A2228M0*#	
	2200	$35 \times 40$	60	80	7.22	3.68	B43305B2228M0*#	
3300 35 × 55 40 55 9.55 4.87 B43305A2338M0*#	2700	35 × 50	45	65	8.44	4.30	B43305A2278M0*#	
	3300	$35 \times 55$	40	55	9.55	4.87	B43305A2338M0*#	

#### Composition of ordering code

\* = Insulation feature

0 = PVC insulation

6 = PET insulation

8 = PVC insulation with additional PET insulation cap on terminal side

# = Terminal style

0 = snap-in standard terminals (6.3 mm)

2 = snap-in 3 terminals (4.5 mm)

<sup>1) 120-</sup>Hz conversion factor of ripple current:  $I_{AC}$  (120 Hz) = 1.03 ·  $I_{AC}$  (100 Hz)





## Ultra compact - 85 °C

## Technical data and ordering codes

C <sub>R</sub>	Case	ESR <sub>typ</sub>	$Z_{\text{max}}$	I <sub>AC,max</sub>	I <sub>AC,R</sub> <sup>2)</sup>	Ordering code
100 Hz	dimensions	100 Hz	10 kHz	100 Hz	100 Hz	(composition see
20 °C	$d \times I$	20 °C	20 °C	60 °C	85 °C	below)
μF	mm	$m\Omega$	$m\Omega$	Α	Α	
$V_R = 250 \text{ V}$	DC					
270	22 × 25	470	640	2.61	1.33	B43305E2277M0*#
330	22 × 30	380	520	3.01	1.53	B43305E2337M0*#
330	25 × 25	380	520	2.95	1.50	B43305F2337M0*#
390	22 × 30	320	440	3.27	1.67	B43305E2397M0*#
390	25 × 25	320	440	3.21	1.64	B43305F2397M0*#
470	22 × 35	270	370	3.72	1.90	B43305E2477M0*#
470	25 × 30	270	370	3.68	1.87	B43305F2477M0*#
560	22 × 40	230	310	4.19	2.13	B43305E2567M0*#
560	25 × 35	230	310	4.16	2.12	B43305F2567M0*#
560	30 × 25	230	310	3.62	1.84	B43305G2567M0*#
680	22 × 45	190	260	4.74	2.42	B43305E2687M0*#
680	25 × 40	190	260	4.73	2.41	B43305F2687M0*#
680	30 × 30	190	260	4.15	2.12	B43305G2687M0*#
820	25 × 45	150	210	5.34	2.72	B43305E2827M0*#
820	30 × 35	150	210	4.73	2.41	B43305F2827M0*#
820	35 × 25	150	210	3.82	1.95	B43305G2827M0*#
1000	25 × 50	130	180	6.04	3.08	B43305E2108M0*#
1000	30 × 35	130	180	5.22	2.66	B43305F2108M0*#
1000	35 × 30	130	180	4.69	2.39	B43305G2108M0*#
1200	25 × 55	110	150	6.77	3.45	B43305E2128M0*#
1200	30 × 40	110	150	6.29	3.21	B43305F2128M0*#
1200	$35 \times 35$	110	150	5.32	2.71	B43305G2128M0*#
1500	30 × 50	85	120	7.41	3.78	B43305E2158M0*#
1500	35 × 40	85	120	6.13	3.13	B43305F2158M0*#
1800	30 × 55	70	100	8.31	4.24	B43305E2188M0*#
1800	$35 \times 45$	70	100	6.91	3.52	B43305F2188M0*#
2200	35 × 50	60	80	7.83	3.99	B43305E2228M0*#

#### Composition of ordering code

\* = Insulation feature

0 = PVC insulation

6 = PET insulation

8 = PVC insulation with additional PET insulation cap on terminal side

# = Terminal style

0 = snap-in standard terminals (6.3 mm)

2 = snap-in 3 terminals (4.5 mm)

<sup>2) 120-</sup>Hz conversion factor of ripple current:  $I_{AC}$  (120 Hz) = 1.03  $\cdot$   $I_{AC}$  (100 Hz)



## Ultra compact - 85 °C



# Technical data and ordering codes

$ \begin{array}{ c c c c c c c c c c c c c c c c c c c$	
100 Hz dimensions 100 Hz 10 kHz 100 Hz 100 Hz (composition	see
20 °C   d × l   20 °C   20 °C   60 °C   85 °C   below)	
$\mu F \hspace{0.5cm} mm \hspace{0.5cm} m \Omega \hspace{0.5cm} m \Omega \hspace{0.5cm} A \hspace{0.5cm} A$	
V <sub>R</sub> = 400 V DC	
68 22 × 25 1990 2690 1.28 0.65 B43305A968	6M0*#
82 22 × 25 1650 2230 1.41 0.72 B43305A982	6M0*#
100   22 × 25   1360   1830   1.55   0.79   B43305A910	7M0*#
120   22 × 25   1130   1530   1.70   0.87   B43305A912	:7M0*#
150   22 × 30   900   1220   1.98   1.01   B43305A915	7M0*#
180   22 × 30   750   1020   2.17   1.11   B43305A918	7M0*#
180 25 × 25 750 1020 2.18 1.11 B43305B918	7M0*#
220 22 × 35 620 830 2.49 1.27 B43305A922	?7M0*#
220 25 × 30 620 830 2.51 1.28 B43305B922	?7M0*#
270   22 × 45   500   680   2.92   1.49   B43305A927	7M0*#
270   25 × 35   500   680   2.89   1.47   B43305B927	7M0*#
270 30 × 25 500 680 2.79 1.42 B43305C927	'7M0*#
330 22 × 50 410 560 3.31 1.69 B43305A933	7M0*#
330 25 × 40 410 560 3.29 1.68 B43305B933	7M0*#
330 30 × 30 410 560 3.22 1.64 B43305C933	37M0*#
330 35 × 25 410 560 3.04 1.55 B43305D933	37M0*#
390 25 × 45 350 470 3.68 1.87 B43305A939	7M0*#
390 30 × 35 350 470 3.62 1.85 B43305B939	7M0*#
390 35 × 30 350 470 3.67 1.87 B43305C939	7M0*#
470 25 × 50 290 390 4.14 2.11 B43305A947	7M0*#
470 30 × 40 290 390 4.37 2.23 B43305B947	7M0*#
470 35 × 30 290 390 4.03 2.05 B43305C947	'7M0*#
560 30 × 45 240 330 4.91 2.50 B43305A956	7M0*#
560 35 × 35 240 330 4.56 2.32 B43305B956	7M0*#
680 30 × 50 200 270 5.55 2.83 B43305A968	7M0*#
680 35 × 40 200 270 5.18 2.64 B43305B968	7M0*#
820 30 × 55 170 230 6.23 3.18 B43305A982	7M0*#
820 35 × 45 170 230 5.85 2.98 B43305B982	7M0*#
1000 35 × 50 140 190 6.63 3.38 B43305A910	8M0*#

# Composition of ordering code

\* = Insulation feature

0 = PVC insulation

6 = PET insulation

8 = PVC insulation with additional PET insulation cap on terminal side

# = Terminal style

0 = snap-in standard terminals (6.3 mm)

2 = snap-in 3 terminals (4.5 mm)

<sup>3) 120-</sup>Hz conversion factor of ripple current:  $I_{AC}$  (120 Hz) = 1.03 ·  $I_{AC}$  (100 Hz)





## Ultra compact - 85 °C

# Technical data and ordering codes

$\overline{C_{R}}$	Case	ESR <sub>typ</sub>	Z <sub>max</sub>	I <sub>AC.max</sub>	I <sub>AC,R</sub> <sup>4)</sup>	Ordering code
100 Hz	dimensions	100 Hz	10 kHz	100 Hz	100 Hz	(composition see
20 °C	d×I	20 °C	20 °C	60 °C	85 °C	below)
μF	mm	mΩ	mΩ	A	A	Bolow)
$V_{\rm R} = 450 \text{ V}$		11122	11122	<u> </u>	<u> </u>	
		1,000	10000	1 07	0.70	D40005 A 5000 M0*#
68	22 × 25	1990	2800	1.37	0.70	B43305A5686M0*#
82	22 × 25	1650	2320	1.50	0.76	B43305A5826M0*#
100	22 × 25	1360	1900	1.66	0.85	B43305A5107M0*#
120	22 × 30	1130	1590	1.90	0.97	B43305A5127M0*#
120	25 × 25	1130	1590	1.90	0.97	B43305B5127M0*#
150	22 × 35	900	1270	2.20	1.12	B43305A5157M0*#
150	25 × 30	900	1270	2.21	1.13	B43305B5157M0*#
180	22 × 40	750	1060	2.48	1.26	B43305A5187M0*#
180	25 × 30	750	1060	2.42	1.23	B43305B5187M0*#
180	30 × 25	750	1060	2.49	1.27	B43305C5187M0*#
220	22 × 45	620	870	2.82	1.44	B43305A5227M0*#
220	$25 \times 35$	620	870	2.78	1.41	B43305B5227M0*#
220	30 × 30	620	870	2.87	1.46	B43305C5227M0*#
270	22 × 50	500	710	3.20	1.63	B43305A5277M0*#
270	25 × 40	500	710	3.17	1.62	B43305B5277M0*#
270	30 × 30	500	710	3.18	1.62	B43305C5277M0*#
270	35 × 25	500	710	3.04	1.55	B43305D5277M0*#
330	25 × 50	410	580	3.70	1.88	B43305A5337M0*#
330	30 × 35	410	580	3.64	1.86	B43305B5337M0*#
330	35 × 30	410	580	3.73	1.90	B43305C5337M0*#
390	25 × 55	350	490	4.11	2.09	B43305A5397M0*#
390	30 × 40	350	490	4.36	2.22	B43305B5397M0*#
390	35 × 30	350	490	4.06	2.07	B43305C5397M0*#
470	30 × 45	290	410	4.92	2.51	B43305A5477M0*#
470	35 × 35	290	410	4.62	2.35	B43305B5477M0*#
560	30 × 50	240	340	5.50	2.81	B43305A5567M0*#
560	35 × 40	240	340	5.20	2.65	B43305B5567M0*#
680	35 × 45	200	280	5.89	3.00	B43305A5687M0*#
820	35 × 55	170	240	6.79	3.46	B43305A5827M0*#
		1		1 0	1 •	

# Composition of ordering code

\* = Insulation feature

0 = PVC insulation

6 = PET insulation

8 = PVC insulation with additional PET insulation cap on terminal side

# = Terminal style

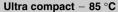
0 = snap-in standard terminals (6.3 mm)

2 = snap-in 3 terminals (4.5 mm)

<sup>4) 120-</sup>Hz conversion factor of ripple current:  $I_{AC}$  (120 Hz) = 1.03  $\cdot$   $I_{AC}$  (100 Hz)



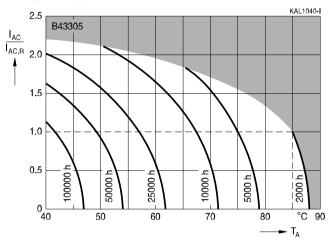




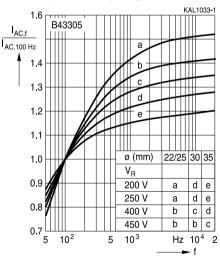


Useful life1)

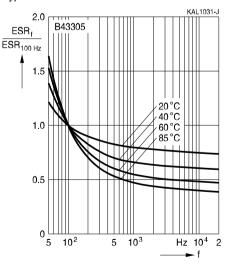
depending on ambient temperature  $T_A$  under ripple current operating conditions Voltage derating (0.93  $\cdot$  V<sub>B</sub>) enables 105 °C operation



# Frequency factor of permissible ripple current $I_{AC}$ versus frequency f



# Frequency characteristics of ESR Typical behavior



<sup>1)</sup> Refer to chapter "General technical information, 5 Useful life" on how to interpret useful life.

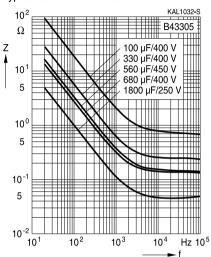




# Ultra compact − 85 °C

# Impedance Z versus frequency f

Typical behavior at 20 °C





Ultra compact - 85 °C



## Cautions and warnings

### Personal safety

The electrolytes used by EPCOS have been optimized both with a view to the intended application and with regard to health and environmental compatibility. They do not contain any solvents that are detrimental to health, e.g. dimethyl formamide (DMF) or dimethyl acetamide (DMAC).

Furthermore, some of the high-voltage electrolytes used by EPCOS are self-extinguishing.

As far as possible, EPCOS does not use any dangerous chemicals or compounds to produce operating electrolytes. However, in exceptional cases, such materials must be used in order to achieve specific physical and electrical properties because no alternative materials are currently known. However, the amount of dangerous materials used in our products is limited to an absolute minimum.

Materials and chemicals used in EPCOS aluminum electrolytic capacitors are continuously adapted in compliance with the EPCOS Corporate Environmental Policy and the latest EU regulations and guidelines such as RoHS, REACH/SVHC, GADSL, and ELV.

MDS (Material Data Sheets) are available on the EPCOS website for all types listed in the data book. MDS for customer specific capacitors are available upon request.

MSDS (Material Safety Data Sheets) are available for all of our electrolytes upon request.

Nevertheless, the following rules should be observed when handling aluminum electrolytic capacitors: No electrolyte should come into contact with eyes or skin. If electrolyte does come into contact with the skin, wash the affected areas immediately with running water. If the eyes are affected, rinse them for 10 minutes with plenty of water. If symptoms persist, seek medical treatment. Avoid inhaling electrolyte vapor or mists. Workplaces and other affected areas should be well ventilated. Clothing that has been contaminated by electrolyte must be changed and rinsed in water.






# Ultra compact - 85 °C

# **Product safety**

The table below summarizes the safety instructions that must be observed without fail. A detailed description can be found in the relevant sections of chapter "General technical information".

Topic	Safety information	Reference chapter "General technical information"
Polarity	Make sure that polar capacitors are connected with the right polarity.	1 "Basic construction of aluminum electrolytic capacitors"
Reverse voltage	Voltages polarity classes should be prevented by connecting a diode.	3.1.6 "Reverse voltage"
Mounting position of screw-terminal capacitors	Do not mount the capacitor with the terminals (safety vent) upside down.	11.1. "Mounting positions of capacitors with screw terminals"
Robustness of terminals	The following maximum tightening torques must not be exceeded when connecting screw terminals: M5: 2.5 Nm M6: 4.0 Nm	11.3 "Mounting torques"
Mounting of single-ended capacitors	The internal structure of single-ended capacitors might be damaged if excessive force is applied to the lead wires.  Avoid any compressive, tensile or flexural stress. Do not move the capacitor after soldering to PC board.  Do not pick up the PC board by the soldered capacitor.  Do not insert the capacitor on the PC board with a hole space different to the lead space specified.	11.4 "Mounting considerations for single-ended capacitors"
Soldering	Do not exceed the specified time or temperature limits during soldering.	11.5 "Soldering"
Soldering, cleaning agents	Do not allow halogenated hydrocarbons to come into contact with aluminum electrolytic capacitors.	11.6 "Cleaning agents"
Upper category temperature	Do not exceed the upper category temperature.	7.2 "Maximum permissible operating temperature"
Passive flammability	Avoid external energy, such as fire or electricity.	8.1 "Passive flammability"







		5 (
Topic	Safety information	Reference
		chapter "General
		technical information"
Active	Avoid overload of the capacitors.	8.2
flammability		"Active flammability"
Maintenance	Make periodic inspections of the capacitors.	10
	Before the inspection, make sure that the power	"Maintenance"
	supply is turned off and carefully discharge the	
	electricity of the capacitors.	
	Do not apply any mechanical stress to the	
	capacitor terminals.	
Storage	Do not store capacitors at high temperatures or	7.3
	high humidity. Capacitors should be stored at	Storage conditions
	+5 to +35 °C and a relative humidity of ≤ 75%.	
		Reference
		chapter "Capacitors with
		screw terminals"
Breakdown strength	Do not damage the insulating sleeve, especially	"Screw terminals -
of insulating	when ring clips are used for mounting.	accessories"
sleeves		






# Ultra compact − 85 °C

# Symbols and terms

Symbol	English	German
С	Capacitance	Kapazität
$C_R$	Rated capacitance	Nennkapazität
Cs	Series capacitance	Serienkapazität
$C_{S,T}$	Series capacitance at temperature T	Serienkapazität bei Temperatur T
$C_{f}$	Capacitance at frequency f	Kapazität bei Frequenz f
d	Case diameter, nominal dimension	Gehäusedurchmesser, Nennmaß
$d_{\text{max}}$	Maximum case diameter	Maximaler Gehäusedurchmesser
ESL	Self-inductance	Eigeninduktivität
ESR	Equivalent series resistance	Ersatzserienwiderstand
ESR <sub>f</sub>	Equivalent series resistance at frequency f	Ersatzserienwiderstand bei Frequenz f
ESR <sub>T</sub>	Equivalent series resistance at temperature T	Ersatzserienwiderstand bei Temperatur T
f	Frequency	Frequenz
1	Current	Strom
$I_{AC}$	Alternating current (ripple current)	Wechselstrom
$I_{\text{AC,rms}}$	Root-mean-square value of alternating current	Wechselstrom, Effektivwert
$I_{AC,f}$	Ripple current at frequency f	Wechselstrom bei Frequenz f
$I_{AC,max}$	Maximum permissible ripple current	Maximal zulässiger Wechselstrom
$I_{AC,R}$	Rated ripple current	Nennwechselstrom
I <sub>AC,R</sub> (B)	Rated ripple current for base cooling	Nennwechselstromstrom für Bodenkühlung
l <sub>leak</sub>	Leakage current	Reststrom
I <sub>leak,op</sub>	Operating leakage current	Betriebsreststrom
1	Case length, nominal dimension	Gehäuselänge, Nennmaß
I <sub>max</sub>	Maximum case length (without	Maximale Gehäuselänge (ohne Anschlüsse
	terminals and mounting stud)	und Gewindebolzen)
R	Resistance	Widerstand
$R_{ins}$	Insulation resistance	Isolationswiderstand
$R_{\text{symm}}$	Balancing resistance	Symmetrierwiderstand
Т	Temperature	Temperatur
$\DeltaT$	Temperature difference	Temperaturdifferenz
$T_A$	Ambient temperature	Umgebungstemperatur
$T_C$	Case temperature	Gehäusetemperatur
T <sub>B</sub>	Capacitor base temperature	Temperatur des Becherbodens
t	Time	Zeit
$\Delta t$	Period	Zeitraum
t <sub>b</sub>	Service life (operating hours)	Brauchbarkeitsdauer (Betriebszeit)







# Ultra compact − 85 °C

Symbol	English	German
V	Voltage	Spannung
$V_{F}$	Forming voltage	Formierspannung
$V_{op}$	Operating voltage	Betriebsspannung
$V_{R}$	Rated voltage, DC voltage	Nennspannung, Gleichspannung
$V_s$	Surge voltage	Spitzenspannung
$X_{C}$	Capacitive reactance	Kapazitiver Blindwiderstand
$X_L$	Inductive reactance	Induktiver Blindwiderstand
Z	Impedance	Scheinwiderstand
$Z_T$	Impedance at temperature T	Scheinwiderstand bei Temperatur T
$tan \ \delta$	Dissipation factor	Verlustfaktor
λ	Failure rate	Ausfallrate
$\epsilon_{0}$	Absolute permittivity	Elektrische Feldkonstante
$\epsilon_{r}$	Relative permittivity	Dielektrizitätszahl
ω	Angular velocity; $2 \cdot \pi \cdot f$	Kreisfrequenz; $2 \cdot \pi \cdot f$

## Note

All dimensions are given in mm.



#### Important notes

The following applies to all products named in this publication:

- 1. Some parts of this publication contain statements about the suitability of our products for certain areas of application. These statements are based on our knowledge of typical requirements that are often placed on our products in the areas of application concerned. We nevertheless expressly point out that such statements cannot be regarded as binding statements about the suitability of our products for a particular customer application. As a rule, EPCOS is either unfamiliar with individual customer applications or less familiar with them than the customers themselves. For these reasons, it is always ultimately incumbent on the customer to check and decide whether an EPCOS product with the properties described in the product specification is suitable for use in a particular customer application.
- 2. We also point out that in individual cases, a malfunction of electronic components or failure before the end of their usual service life cannot be completely ruled out in the current state of the art, even if they are operated as specified. In customer applications requiring a very high level of operational safety and especially in customer applications in which the malfunction or failure of an electronic component could endanger human life or health (e.g. in accident prevention or lifesaving systems), it must therefore be ensured by means of suitable design of the customer application or other action taken by the customer (e.g. installation of protective circuitry or redundancy) that no injury or damage is sustained by third parties in the event of malfunction or failure of an electronic component.
- 3. The warnings, cautions and product-specific notes must be observed.
- 4. In order to satisfy certain technical requirements, some of the products described in this publication may contain substances subject to restrictions in certain jurisdictions (e.g. because they are classed as hazardous). Useful information on this will be found in our Material Data Sheets on the Internet (www.epcos.com/material). Should you have any more detailed questions, please contact our sales offices.
- 5. We constantly strive to improve our products. Consequently, the products described in this publication may change from time to time. The same is true of the corresponding product specifications. Please check therefore to what extent product descriptions and specifications contained in this publication are still applicable before or when you place an order. We also reserve the right to discontinue production and delivery of products. Consequently, we cannot guarantee that all products named in this publication will always be available. The aforementioned does not apply in the case of individual agreements deviating from the foregoing for customer-specific products.
- Unless otherwise agreed in individual contracts, all orders are subject to the current version of the "General Terms of Delivery for Products and Services in the Electrical Industry" published by the German Electrical and Electronics Industry Association (ZVEI).
- 7. The trade names EPCOS, BAOKE, Alu-X, CeraDiode, CeraLink, CSMP, CSSP, CTVS, DeltaCap, DigiSiMic, DSSP, FilterCap, FormFit, MiniBlue, MiniCell, MKD, MKK, MLSC, MotorCap, PCC, PhaseCap, PhaseCube, PhaseMod, PhiCap, SIFERRIT, SIFI, SIKOREL, SilverCap, SIMDAD, SiMic, SIMID, SineFormer, SIOV, SIP5D, SIP5K, ThermoFuse, WindCap are trademarks registered or pending in Europe and in other countries. Further information will be found on the Internet at www.epcos.com/trademarks.