

Clamp Type AC Current Sensors

For energy management systems

CCT series

CCT406393

CCT354571

CCT323047

CCT272440

CCT261631

An attention matter on use

Please read this specifications before using this product by all means.

An attention matter on security

I undertake use with this product, and it is paid attention enough, and please design an attention matter safely.

⚠ Attention on a design

Magnetic flux to leak out occurs. Please confirm it about influence of magnetic flux beforehand.

There is fear to cause false movement of machinery.

The product is not quakeproof structure.

Accordingly please do not add vibration and a shock to it.

There is fear to lose a function.

⚠ Attention on the handling

Please do not use it when you let a product drop.

The product produces possibility to lose a function

- Please avoid the next place. The place that receives a drop of water, trash, the dust, foggy influence. The place where direct rays of the sun hits. There is fear to cause false movement of machinery.
- Please prohibit safekeeping and use at the next place. Environment to be accompanied with gas corrosion, salt, acid, alkali. There is fear to lose a
 function.
- When you carry the product on a base of an electric circuit.

Please do not use a metal tool. Because impossible power is added to a product.

There is fear to lose a function.

Attention

I considered the next matter, and we designed a product.

Safe standard and power supply voltage and circuit drive condition, drive frequency and Duty ON-TIME.

By those conditions, we decided structure and the turns number.

Please avoid use in designed condition outside.

There are destruction of a circuit part and fear of ignition.

This product considered a characteristic of a component and a self temperature rise, and it was made.

We select range of humidity as use temperature already.

Please avoid use by range more than this.

There are the damage and fear of ignition.

O Please avoid use in the environment next.

The environment that trash and the dust stick to a product. There is fear to cause a fire.

The products listed on this catalog are intended for use in general electronic equipment (AV equipment, telecommunications equipment, home appliances, amusement equipment, computer equipment, personal equipment, office equipment, measurement equipment, industrial robots) under a normal operation and use condition.

The products are not designed or warranted to meet the requirements of the applications listed below, whose performance and/or quality require a more stringent level of safety or reliability, or whose failure, malfunction or trouble could cause serious damage to society, person or property.

If you intend to use the products in the applications listed below or if you have special requirements exceeding the range or conditions set forth in the each catalog, please contact us.

- (1) Aerospace/Aviation equipment
- (2) Transportation equipment (cars, electric trains, ships, etc.)
- (3) Medical equipment
- (4) Power-generation control equipment
- (5) Atomic energy-related equipment
- (6) Seabed equipment
- (7) Transportation control equipment

- (8) Public information-processing equipment
- (9) Military equipment
- (10) Electric heating apparatus, burning equipment
- (11) Disaster prevention/crime prevention equipment
- (12) Safety equipment
- (13) Other applications that are not considered general-purpose applications

When designing your equipment even for general-purpose applications, you are kindly requested to take into consideration securing protection circuit/device or providing backup circuits in your equipment.



Clamp Type AC Current Sensors

Product compatible with RoHS directive Compatible with lead-free solders

For energy management systems

Overview of the CCT Series

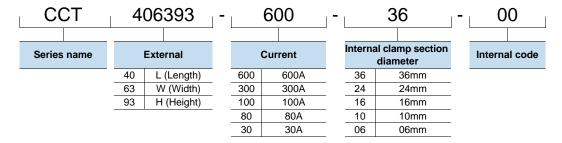
FEATURES

- Olamp type for easy installation on existing power equipment.
- O Accommodates automatic processes from wire wrapping and winding to soldering, eusuring high-quality and stable supply.
- O Equipped with a built-in open-circuit protective device.
- O Product compatible with RoHS directive.

APPLICATION

For energy management systems such as HEMS, BEMS, FEMS, CEMS

■ PART NUMBER CONSTRUCTION



■ OPERATING TEMPERATURE RANGE, PACKAGE QUANTITY, PRODUCT WEIGHT

	Temperature range			
Туре	Operating temperature*	Storage temperature**	Package quantity	Individual weight
	(°C)	(°C)	(pieces/box)	(g)
CCT406393	-20 to 60	-30 to 60	8	535
CCT354571	-20 to 60	-30 to 60	24	221
CCT323047	-20 to 60	-30 to 60	36	70
CCT272440	-20 to 60	-30 to 60	36	41
CCT261631	-20 to 60	-30 to 60	60	24

^{*} Operating temperature range includes self-temperature rise.

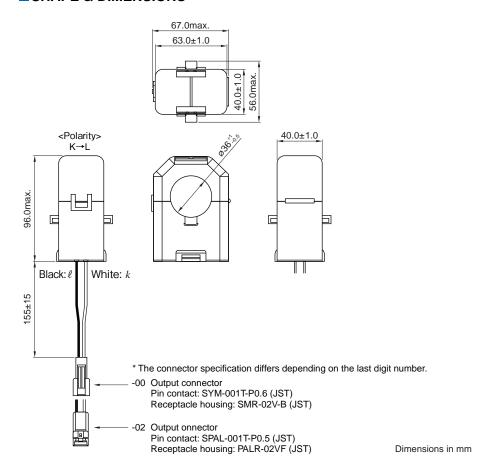
^{**} The Storage temperature range is for after the assembly.

RoHS Directive Compliant Product: See the following for more details.https://product.tdk.com/info/en/environment/rohs/index.html

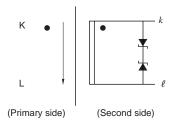


CCT406393 Type

SHAPE & DIMENSIONS









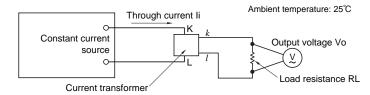
CCT series CCT406393 Type

SPECIFICATION

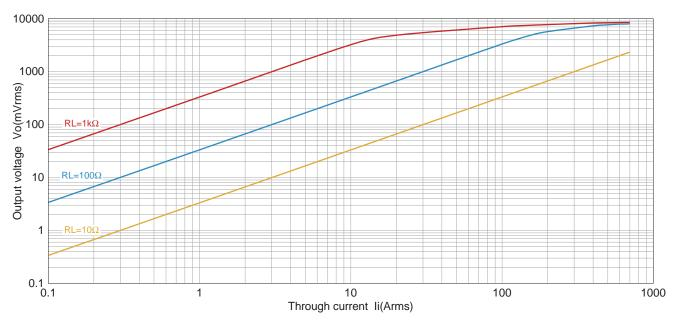
Part No.		CCT406393-600-36-00	CCT406393-600-36-02
Applied current		AC 1.0 to 600Arms (50/60Hz)	AC 1.0 to 600Arms (50/60Hz)
Maximum allowed	d current	AC 700Arms continuous	AC 700Arms continuous
Internal clamp se	ction diameter	36mm	36mm
Nominal current t	ransformation ratio	3000:1	3000:1
Output current ac	ccuracy	200.0mA±1% (600A, 50/60Hz)	200.0mA±1% (600A, 50/60Hz)
Phase difference		0.35°±0.2°(10Ω, 600A, 50/60Hz)	0.35°±0.2°(10Ω, 600A, 50/60Hz)
Secondary windi	ng resistance	64Ω	64Ω
Open-circuit prot	ection	7.5V Clamp element	7.5V Clamp element
Output	Pin contact	SYM-001T-P0.6 (JST)	SPAL-001T-P0.5 (JST)
connector	Receptacle housing	SMR-02V-B (JST)	PALR-02VF (JST)
Adaptation	Socket contact	SHF-001T-0.8BS (JST)	SPHD-001T-P0.5 (JST)
connector	Plug housing	SMP-02V (JST)	PAP-02V-S (JST)
Output lead wire		AWG22 155mm	AWG22 155mm
Allowable desorp	tion number of times	About100 times	About100 times
Withstanding Vol	tage	AC2200V, 1min. (Between outer case and output)	AC2200V, 1min. (Between outer case and output)
Insulation Resista	ance	100MΩ Over (DC500V)	100MΩ Over (DC500V)
Flame retardant g	_j rade	UL 94 V-0	UL 94 V-0

ELECTRICAL CHARACTERISTICS

☐MEASURING DIAGRAM



□ OUTPUT VOLTAGE CHARACTERISTIC

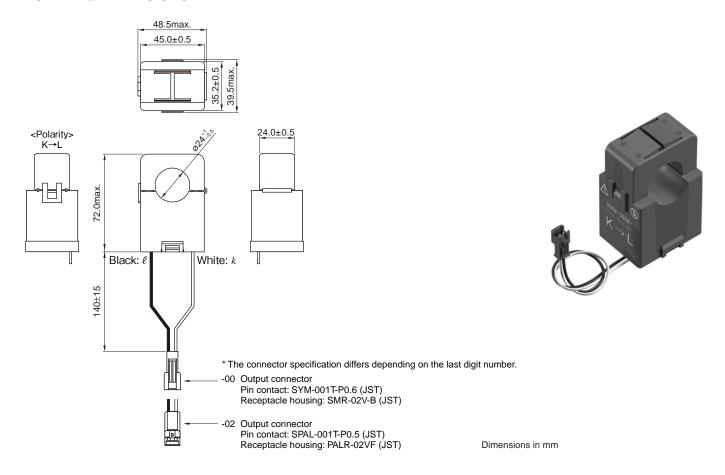


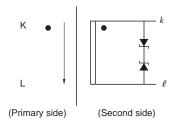
A Please be sure to request delivery specifications that provide further details on the features and specifications of the products for proper and safe use. Please note that the contents may change without any prior notice due to reasons such as upgrading.



CCT354571 Type

SHAPE & DIMENSIONS







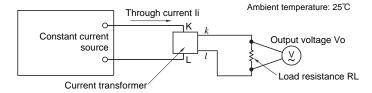
CCT series CCT354571 Type

SPECIFICATION

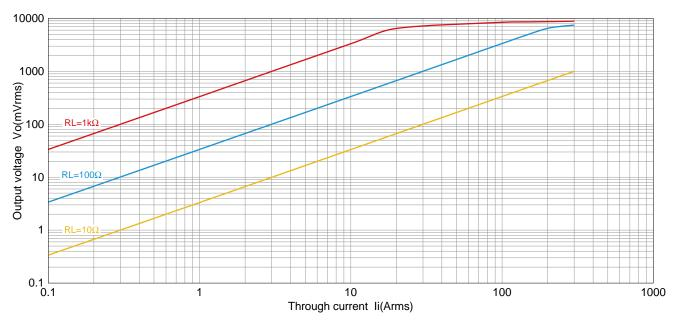
Part No.		CCT354571-300-24-00	CCT354571-300-24-02
Applied current		AC 0.1 to 300Arms (50/60Hz)	AC 0.1 to 300Arms (50/60Hz)
Maximum allowed	d current	AC 400Arms continuous	AC 400Arms continuous
Internal clamp se	ction diameter	24mm	24mm
Nominal current	transformation ratio	3000:1	3000:1
Output current ac	ccuracy	100.0mA±1% (300A, 50/60Hz)	100.0mA±1% (300A, 50/60Hz)
Phase difference		0.7°±0.5° (10Ω, 300A, 50/60Hz)	0.7°±0.5° (10Ω, 300A, 50/60Hz)
Secondary windi	ng resistance	103Ω	103Ω
Open-circuit prot	ection	7.5V Clamp element	7.5V Clamp element
Output	Pin contact	SYM-001T-P0.6 (JST)	SPAL-001T-P0.5 (JST)
connector	Receptacle housing	SMR-02V-B (JST)	PALR-02VF (JST)
Adaptation	Socket contact	SHF-001T-0.8BS (JST)	SPHD-001T-P0.5 (JST)
connector	Plug housing	SMP-02V (JST)	PAP-02V-S (JST)
Output lead wire		AWG22 140mm	AWG22 140mm
Allowable desorp	tion number of times	AC2200V, 1min. (Between outer case and output)	AC2200V, 1min. (Between outer case and output)
Withstanding Vol	tage	About100 times	About100 times
Insulation Resist	ance	100MΩ Over (DC500V)	100MΩ Over (DC500V)
Flame retardant g	grade	UL 94 V-0	UL 94 V-0

ELECTRICAL CHARACTERISTICS

☐MEASURING DIAGRAM



□ OUTPUT VOLTAGE CHARACTERISTIC

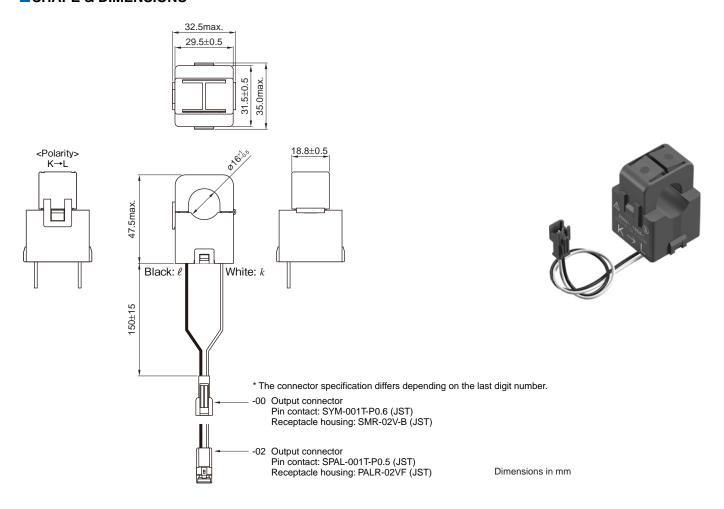



A Please be sure to request delivery specifications that provide further details on the features and specifications of the products for proper and safe use. Please note that the contents may change without any prior notice due to reasons such as upgrading.



CCT323047 Type

SHAPE & DIMENSIONS







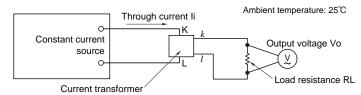
CCT series CCT323047 Type

SPECIFICATION

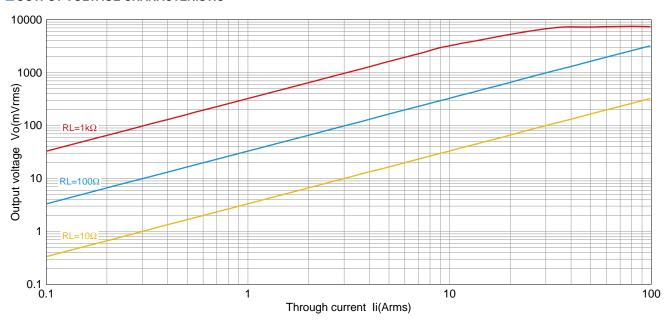
Part No.		CCT323047-100-16-00	CCT323047-100-16-02
Applied current		AC 0.1 to 100Arms (50/60Hz)	AC 0.1 to 100Arms (50/60Hz)
Maximum allowed	d current	AC 200Arms continuous	AC 200Arms continuous
Internal clamp se	ction diameter	16mm	16mm
Nominal current	ransformation ratio	3000:1	3000:1
Output current ac	curacy	33.3mA±1% (100A, 50/60Hz)	33.3mA±1% (100A, 50/60Hz)
Phase difference		1.2°±0.8° (10Ω,100A, 50/60Hz)	1.2°±0.8° (10Ω,100A, 50/60Hz)
Secondary windi	ng resistance	285Ω	285Ω
Open-circuit prot	ection	7.5V Clamp element	7.5V Clamp element
Output	Pin contact	SYM-001T-P0.6 (JST)	SPAL-001T-P0.5 (JST)
connector	Receptacle housing	SMR-02V-B (JST)	PALR-02VF (JST)
Adaptation	Socket contact	SHF-001T-0.8BS (JST)	SPHD-001T-P0.5 (JST)
connector	Plug housing	SMP-02V (JST)	PAP-02V-S (JST)
Output lead wire		AWG22 150mm	AWG22 150mm
Allowable desorp	tion number of times	About100 times	About100 times
Withstanding Voltage		AC2200V , 1min. (Between outer case and output)	AC2200V , 1min. (Between outer case and output)
Insulation Resistance		100MΩ Over (DC500V)	100MΩ Over (DC500V)
Flame retardant g	_j rade	UL 94 V-0	UL 94 V-0

ELECTRICAL CHARACTERISTICS

■MEASURING DIAGRAM



OUTPUT VOLTAGE CHARACTERISTIC

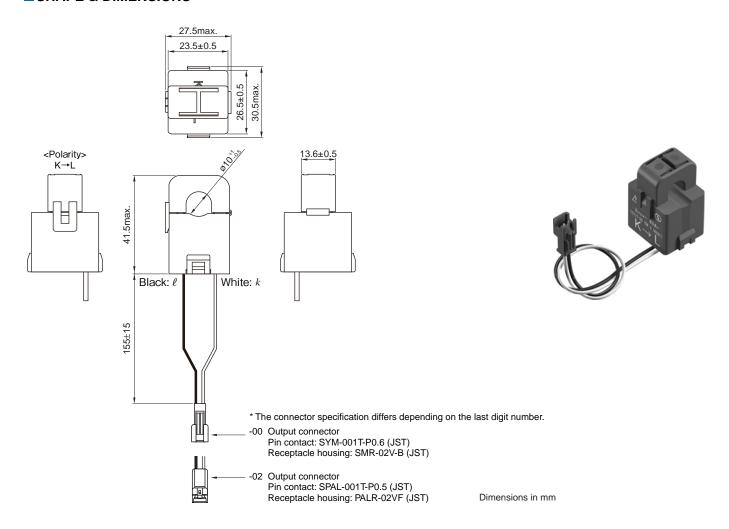


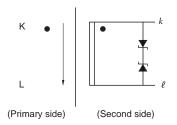
A Please be sure to request delivery specifications that provide further details on the features and specifications of the products for proper and safe use. Please note that the contents may change without any prior notice due to reasons such as upgrading.



CCT272440 Type

SHAPE & DIMENSIONS








CCT series CCT272440 Type

SPECIFICATION

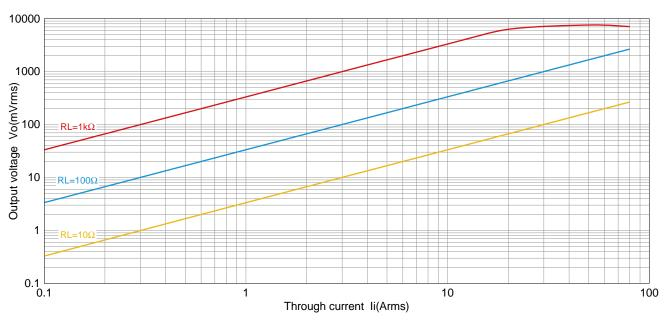
Part No.		CCT272440-80-10-00	CCT272440-80-10-02
Applied current		AC 0.1 to 80Arms (50/60Hz)	AC 0.1 to 80Arms (50/60Hz)
Maximum allowe	d current	AC 120Arms continuous	AC 120Arms continuous
Internal clamp se	ection diameter	10mm	10mm
Nominal current	transformation ratio	3000:1	3000:1
Output current a	ccuracy	26.6mA±1% (80A, 50/60Hz)	26.6mA±1% (80A, 50/60Hz)
Phase difference	l de la companya de	1.7°±1.0° (10Ω, 80A, 50/60Hz)	1.7°±1.0° (10Ω, 80A, 50/60Hz)
Secondary windi	ng resistance	352Ω	352Ω
Open-circuit prot	ection	7.5V Clamp element	7.5V Clamp element
Output	Pin contact	SYM-001T-P0.6 (JST)	SPAL-001T-P0.5 (JST)
connector	Receptacle housing	SMR-02V-B (JST)	PALR-02VF (JST)
Adaptation	Socket contact	SHF-001T-0.8BS (JST)	SPHD-001T-P0.5 (JST)
connector	Plug housing	SMP-02V (JST)	PAP-02V-S (JST)
Output lead wire		AWG22 155mm	AWG22 155mm
Allowable desorp	otion number of times	About100 times	About100 times
Withstanding Voltage		AC2200V, 1min. (Between outer case and output)	AC2200V, 1min. (Between outer case and output)
Insulation Resistance		100MΩ Over (DC500V)	100MΩ Over (DC500V)
Flame retardant	grade	UL 94 V-0	UL 94 V-0

ELECTRICAL CHARACTERISTICS

■MEASURING DIAGRAM



OUTPUT VOLTAGE CHARACTERISTIC

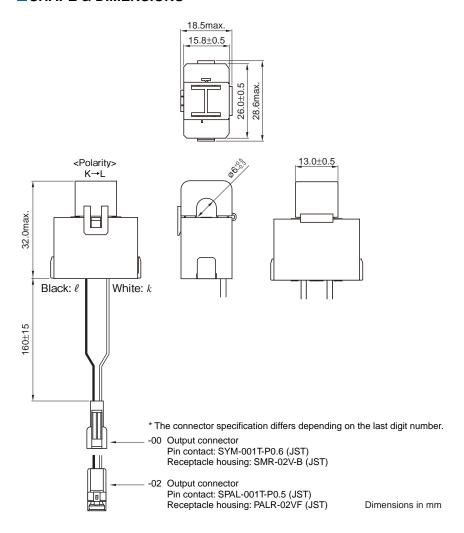


A Please be sure to request delivery specifications that provide further details on the features and specifications of the products for proper and safe use. Please note that the contents may change without any prior notice due to reasons such as upgrading.

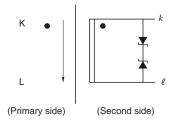


CCT261631 Type

SHAPE & DIMENSIONS







A Please be sure to request delivery specifications that provide further details on the features and specifications of the products for proper and safe use. Please note that the contents may change without any prior notice due to reasons such as upgrading.



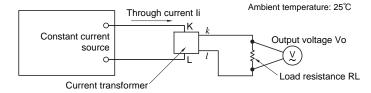
CCT series CCT261631 Type

SPECIFICATION

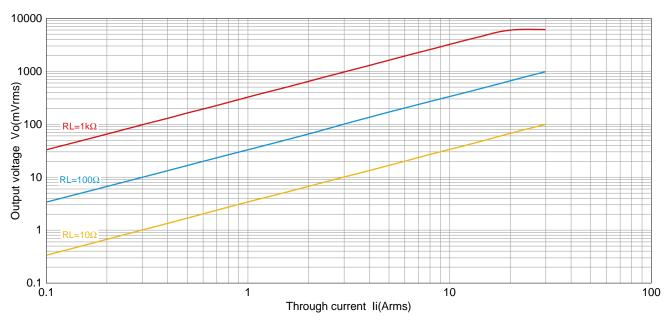
Part No.		CCT261631-30-06-00	CCT261631-30-06-02
Applied current		AC 0.1 to 30Arms (50/60Hz)	AC 0.1 to 30Arms (50/60Hz)
Maximum allowed	d current	AC 50Arms continuous	AC 50Arms continuous
Internal clamp se	ction diameter	6mm	6mm
Nominal current	transformation ratio	3000:1	3000:1
Output current ac	ccuracy	10mA±1% (30A, 50/60Hz)	10mA±1% (30A, 50/60Hz)
Phase difference		3.0°±1.5° (10Ω,30A, 50/60Hz)	3.0°±1.5° (10Ω,30A, 50/60Hz)
Secondary windi	ng resistance	492Ω	492Ω
Open-circuit prot	ection	7.5V Clamp element	7.5V Clamp element
Output	Pin contact	SYM-001T-P0.6 (JST)	SPAL-001T-P0.5 (JST)
connector	Receptacle housing	SMR-02V-B (JST)	PALR-02VF (JST)
Adaptation	Socket contact	SHF-001T-0.8BS (JST)	SPHD-001T-P0.5 (JST)
connector	Plug housing	SMP-02V (JST)	PAP-02V-S (JST)
Output lead wire		AWG22 160mm	AWG22 160mm
Allowable desorp	tion number of times	About100 times	About100 times
Withstanding Voltage		AC2200V , 1min. (Between outer case and output)	AC2200V , 1min. (Between outer case and output)
Insulation Resistance		100MΩ Over (DC500V)	100MΩ Over (DC500V)
Flame retardant of	grade	UL 94 V-0	UL 94 V-0

ELECTRICAL CHARACTERISTICS

■MEASURING DIAGRAM



OUTPUT VOLTAGE CHARACTERISTIC



A Please be sure to request delivery specifications that provide further details on the features and specifications of the products for proper and safe use. Please note that the contents may change without any prior notice due to reasons such as upgrading.